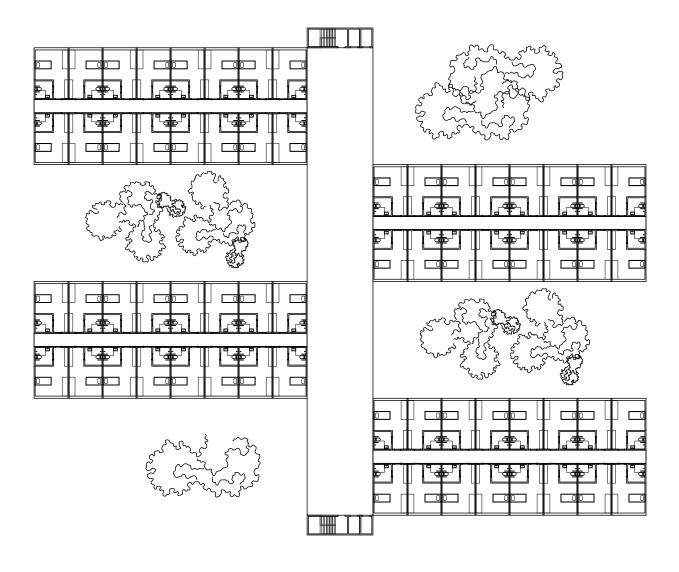
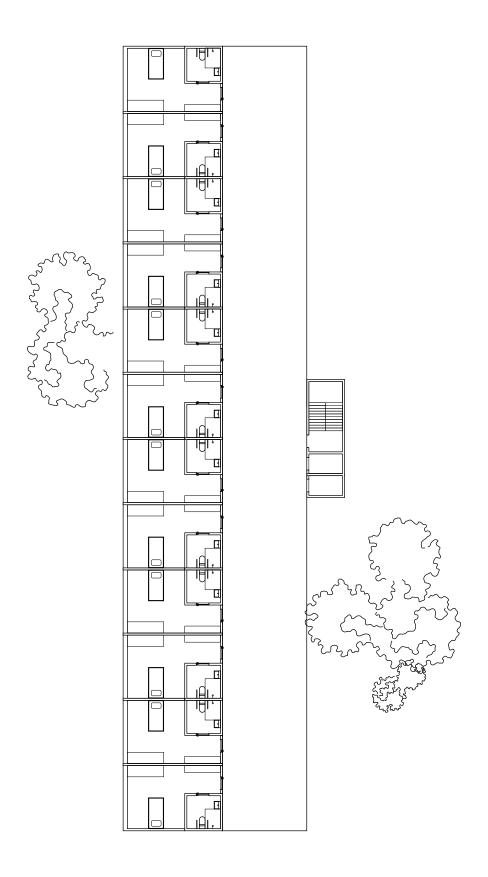
Booklet 02

Typologies Nursing homes

Outgrowing plan



Lamell plan




The plan is divided into two spaces. The patientrooms on one side and the shared spaces on the other side. The plan gives long corridors for walking, but has the tendency to give a spatial feeling of institution.

The circulation is often placed on the ends of the shared space or in the middle in order to give the same distance for each patient. The plan gives less privatcy, encourages more social interaction between the residents.

Reference : Oscar Niemeyer, Sul America Hospital, Peter Zumthor, Homes for Senior Citizens

Courtyard plan



Displacement plan

