# FIXED FLEXIBILITY

Adaptive Reuse: Odda Smelting Works - The Shell Roof

02. P R O G R A M

DIPLOMA PROJECT MASTER OF ARCHITECTURE STUDENT: **VIOLA STARR** SUPERVISOR: KOLBJØRN NESJE NYBØ SPRING 2021

# FIXED FLEXIBILITY

Adaptive Reuse: Odda Smelting Works - The Shell Roof

CONTENTS

00. BRIEF

01. THE LOCATION: Odda

- 02. THE PLACE: Odda Smelting Works
- 03. INDUSTRIAL HERITAGE SITES: Common Issues and Possibilities
- 04. INTERVENTION STRATEGY: Adaptive Reuse
- 05. THE SITE: The Shell Roof
- 06. PROGRAM: Multipurpose Gathering Space
- 07. ARCHITECTURAL CONCEPT: Reversible Structure
- 08. PROJECT: Fixed Flexibility
- 09. REFERENCES

1

### 00. BRIEF

Adaptive reuse- the process of repairing and restoring existing buildings for new or continued use- is becoming an essential part of architectural practice. As mounting demographic, economic and ecological challenges limit opportunities for new construction, architects increasingly focus on transforming and adapting existing buildings.<sup>1</sup> [...] They are valued for their essential history, their intrinsic sense of collective memory, and the physical contribution that they make to the built environment. But what is to be done with the huge stock of redundant structures?<sup>2</sup> In my diploma project I aim to answer this question by focusing on transformation of a part of a former Norwegian Industrial Site, located in the town of Odda.


The site of **Odda Smelting Works** (OSW) is an important industrial and cultural heritage pearl located in the Western part of Norway, near famous tourist destinations such as Trolltunga and Hardangerfjorden. The municipality of Odda is home to roughly 7000 inhabitants (SSB, 2019), the majority of whom assign OSW a prominent local significance.

Here, the main challenges are of contradicting nature. Majority of the large, 160 000 square meter site, is obsolete and requires spatial reuse and urban transformation in order to revitalize the former industrial town and bring it to life through new development.

At the same time, we are dealing with an important industrial heritage site, where most of the building mass is listed as a part of **UNESCO Industrial World Heritage** and is to be preserved.

This leads us to the question of transformation strategy and approach, trying to balance the notions of **authenticity**, **integrity** and **identity** with the need for **future-oriented reuse** and rebranding of the area.

In my project, I am focusing on one particular structure at the Smelting Works and exploring the feasibility of a bottomup **adaptive reuse** approach. The site inn question is a former raw material storage area known as **The Shell Roof** or "**Skalltaket**".



# 01.THE LOCATION: Odda GEOGRAPHY

Odda is a **former industrial town** located in the Western part of Norway, in Vestlandet county, more specifically- Ullensvang municipality. Odda can be found in the southern part of the Sørfjorden, on the eastern side of the famous Hardangerfjord, a place with **multiple tourist destinations** and national landmarks such as the famous rock formation Trolltunga and the Folgefonna glacier national park. Overall, the region is known for its' incredible Scandinavian nature views, but is also home to multiple industrial heritage pearls, Odda Smelting Works being one of them.

Odda as a place in its entirety is a prime manifestation of the industrial growth of the early 20th century in Norway. Since the early 1900's, Odda Smelting Works has been a **cornerstone company** and fueled the development of the adjacent surroundings, attracting industry workers to form and develop the industrial town of Odda as one of the largest settlements in the region.

With the shutdown of the factory, the post-industrial town has had periods with decreasing population. This has been happening since the start of 1970's and into the first decade of the 21st century, meaning 40 years with degrowth. This due to changing demographics, where younger generations seek to move away to places with larger growth and opportunities. This has been brought to attention and the recent development plans seek to create a more **urban environment** in order to provide new opportunities for Odda with its' roughly 7000 inhabitants.





### 02.THE PLACE: Odda Smelting Works HISTORICAL CONTEXT

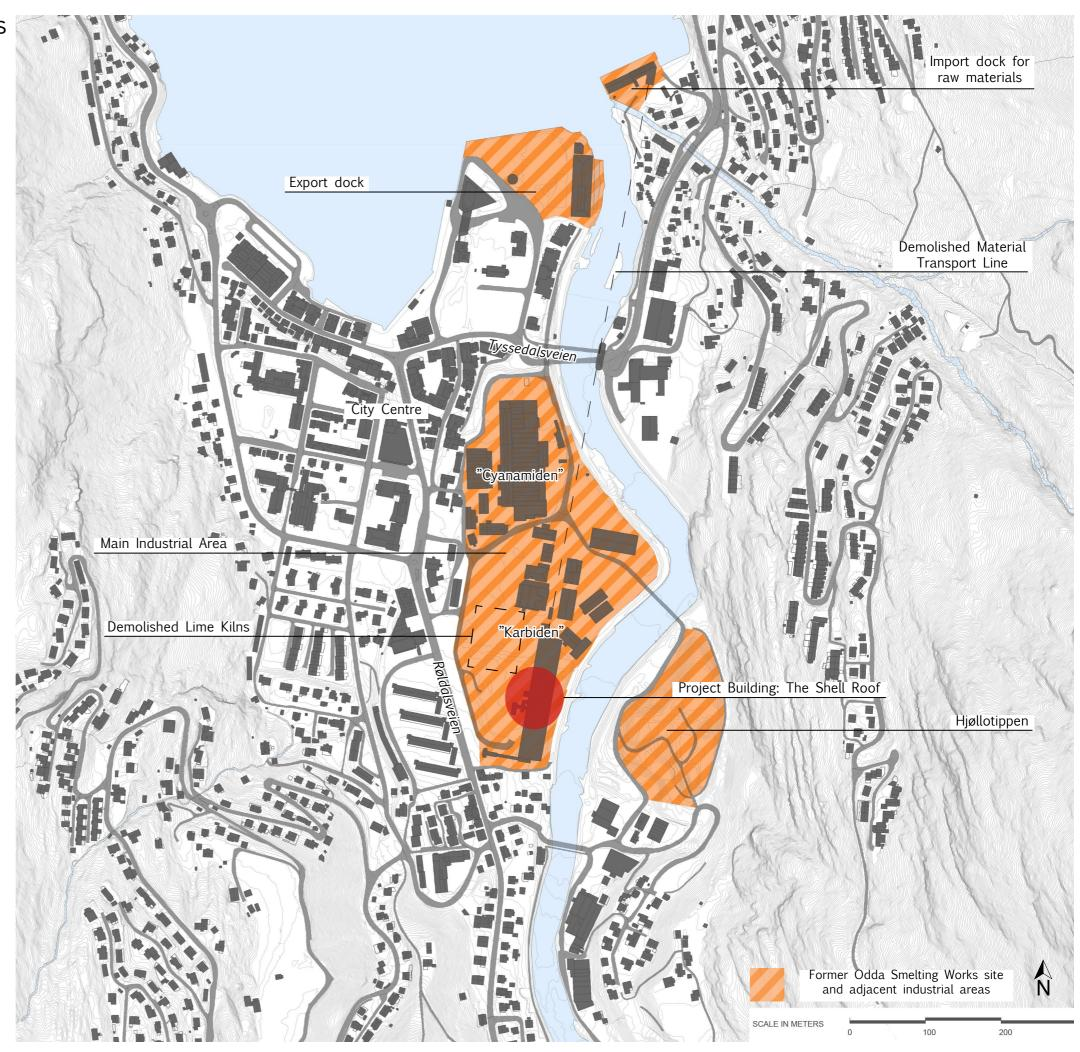
The site is located closely to the town centre and is neighbouring with the most central pedestrian streets. Therefore, it holds a **great urban transformation potential**. It covers roughly half the total town area and consists of several facilities, as seen here. A few parts of the former OSW have sadly been demolished in the period leading up to UNESCOlisting as a Industrial World Heritage Site.

OSW has been active in the period from 1924 until 2003, when the company **went bankrupt** and production of cyanamide and carbide was laid off. Since then, large parts of the plant have been standing **unutilized** and **neglected**.

Some industrial equipment has been sold or removed from the site, and the lime kilns in the "Carbide"-area, together with the material transportation line from the import dock leading to the Shell Roof, have been torn down. This happened in the period of inactivity after 2003 leading up to the preservation decision in March 2011, and what is left serves as the current building mass layout.

There is approximately 40 000 m<sup>2</sup> worth of building mass on site with a lot of **potential for transformation and reuse** of appropriate parts for future development and growth of Odda town.





### 02.THE PLACE: Odda Smelting Works FACILITIES AND FUNCTIONS -A VISUAL REPRESENTATION


Before proposing alterations to any part of the site, it is important to understand the **dynamic industrial chain processes** that have been taking place in the factory. The electrochemical processes involved in production have required the Tyssedal Powerplant to be built in order to sustain the demand for power. At a point, the factory has been largest in terms of both scale and production.

These energy-intensive processes are the logical backbone for the factory's **morphology** and have therefore dictated the programmatic and structural layout of the industrial facilities. Every area and every building had their assigned function as a part of a bigger "ecosystem". The **programmatic and material diversity** has been great, ranging from docks, cable- and railways to workshops, limestone kilns, smelting ovens, warehouses and dwellings.

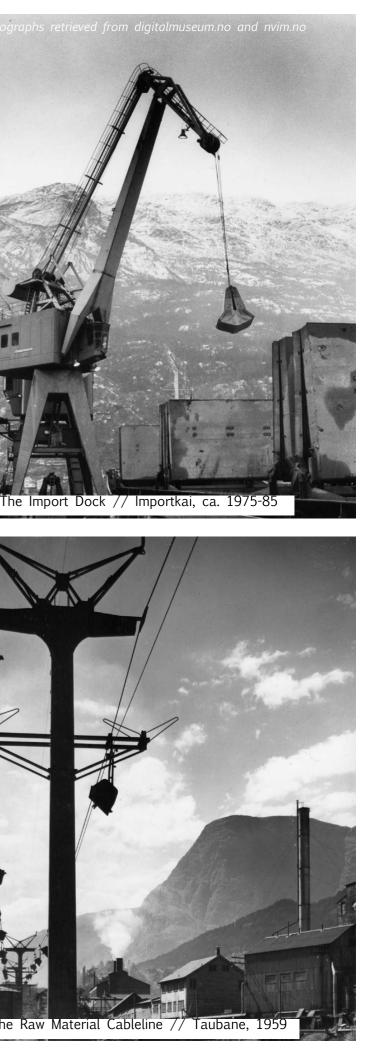
Here, we see some of the key facilities, mainly captured during their heyday. These photos are picked out to give a brief overview over a significantly large area and thus, provide some historic context and paint a picture of factory's morphological diversity and its' beauty.

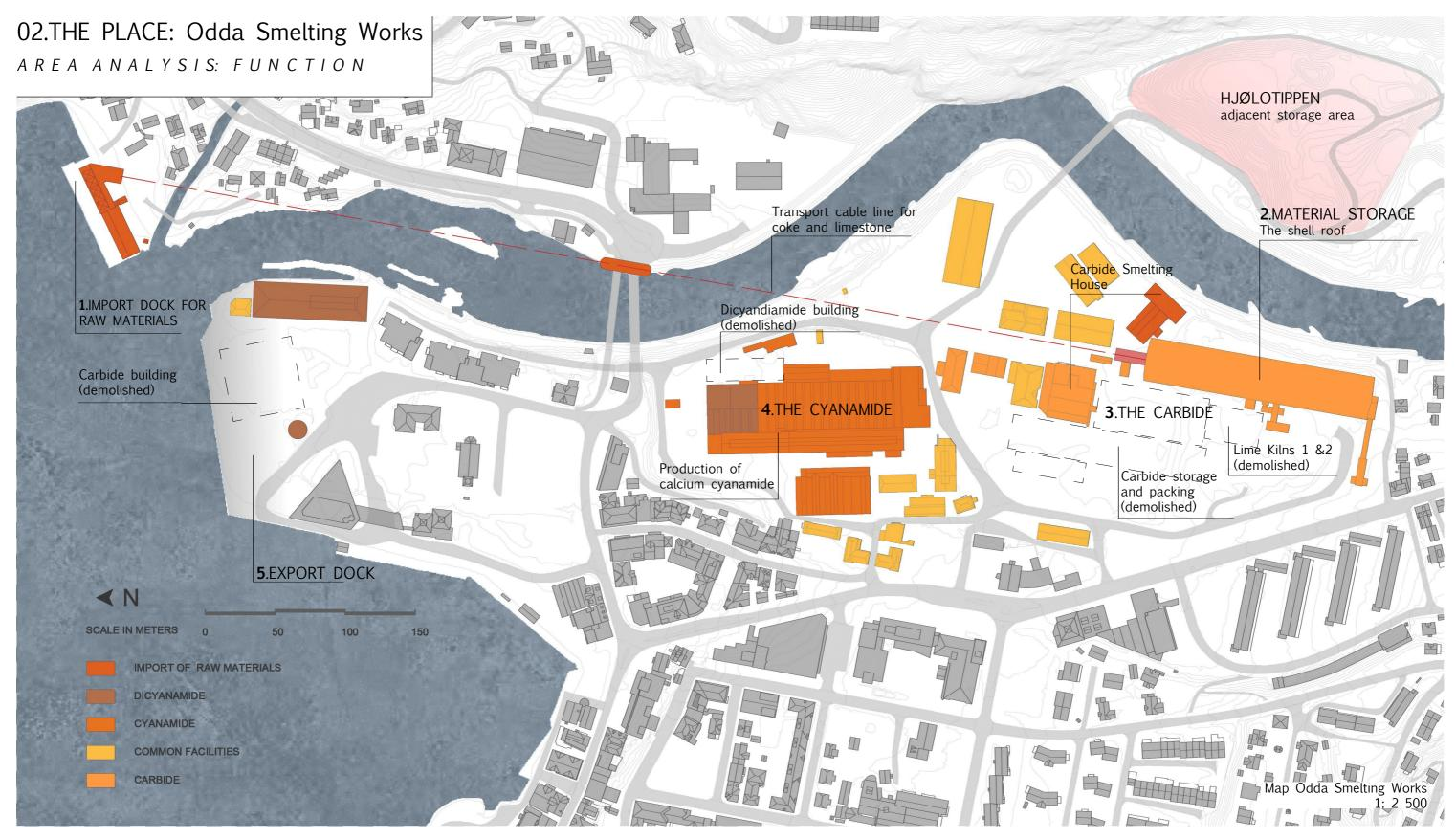












By roughly understanding the industrial process chains, one can reference some of the symbolic and functional values in new architectural additions which may be beneficial for indirect preservation of the history and identity of this place. Here is a schematic breakdown of the factory before its' shutdown:

1. Import dock with adjacent cable line is used for importing raw materials.

2. Raw materials are brought in, stored and processed under the shell roof-structure, on the southern end of the site.

3. The carbide-area is used in production of calcium carbide from raw materials like different limestone grains and coke fuel through a chain of sorting and smelting processes. 4. The produced calcium carbide is then being utilized in the making of calcium cyanamide, a fraction of which is then used in production of dicyanamide and hydrogen cyanamide.

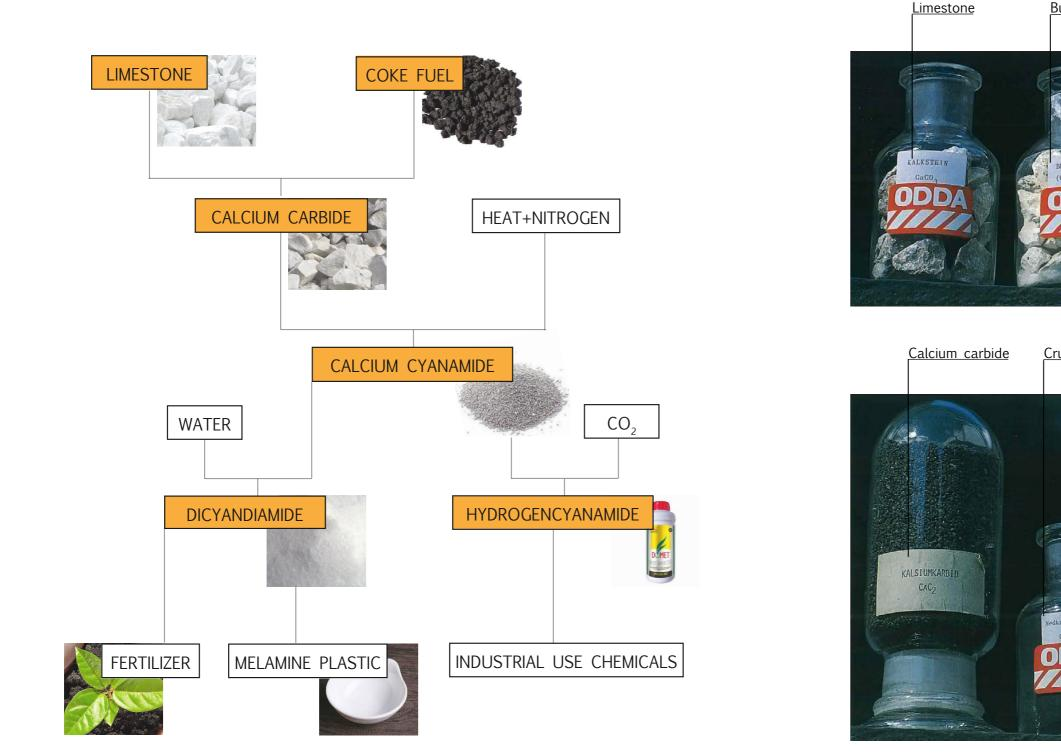
5. The products are then lastly exported from the export dock.

# 02.THE PLACE: Odda Smelting Works

#### INDUSTRIAL PRODUCTS AND MATERIALS

One can abstract the large-scale production at OSW as a chain of industrial processes happening in stages. The four main materials at the factory were, calcium carbide, calcium cyanamide, dicyandiamide and hydrogencyanamide.

The structure and layout of the factory are therefore adapted to accommodate to those specific products. The integrity of the Odda Smelting Works can only be sustained through maintenance and preservation of all the different parts of the production line.



Odda Smeltinng Works industrial process chain diagram (simplified)

Material Sample Photographs Retrieved from p. 5-6, report ODDA SMELTEVERK vurdering av verneverdier by Helge Schjelderup sivilarkitekter MNAL AS



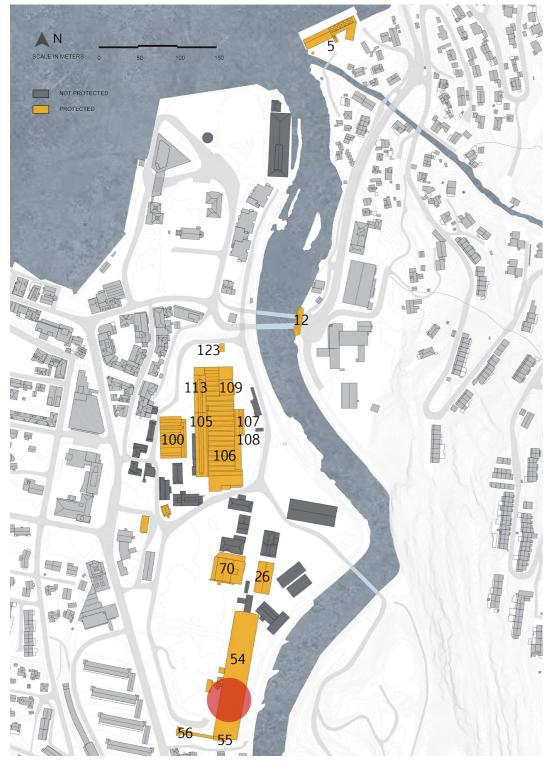


# 02.THE PLACE: Odda Smelting Works

#### PROTECTED BUILDINGS

The list of buildings deemed important to protect and preserve includes 16 buildings on site. The structure of interest, the Shell Roof is one of them (nr. 54).

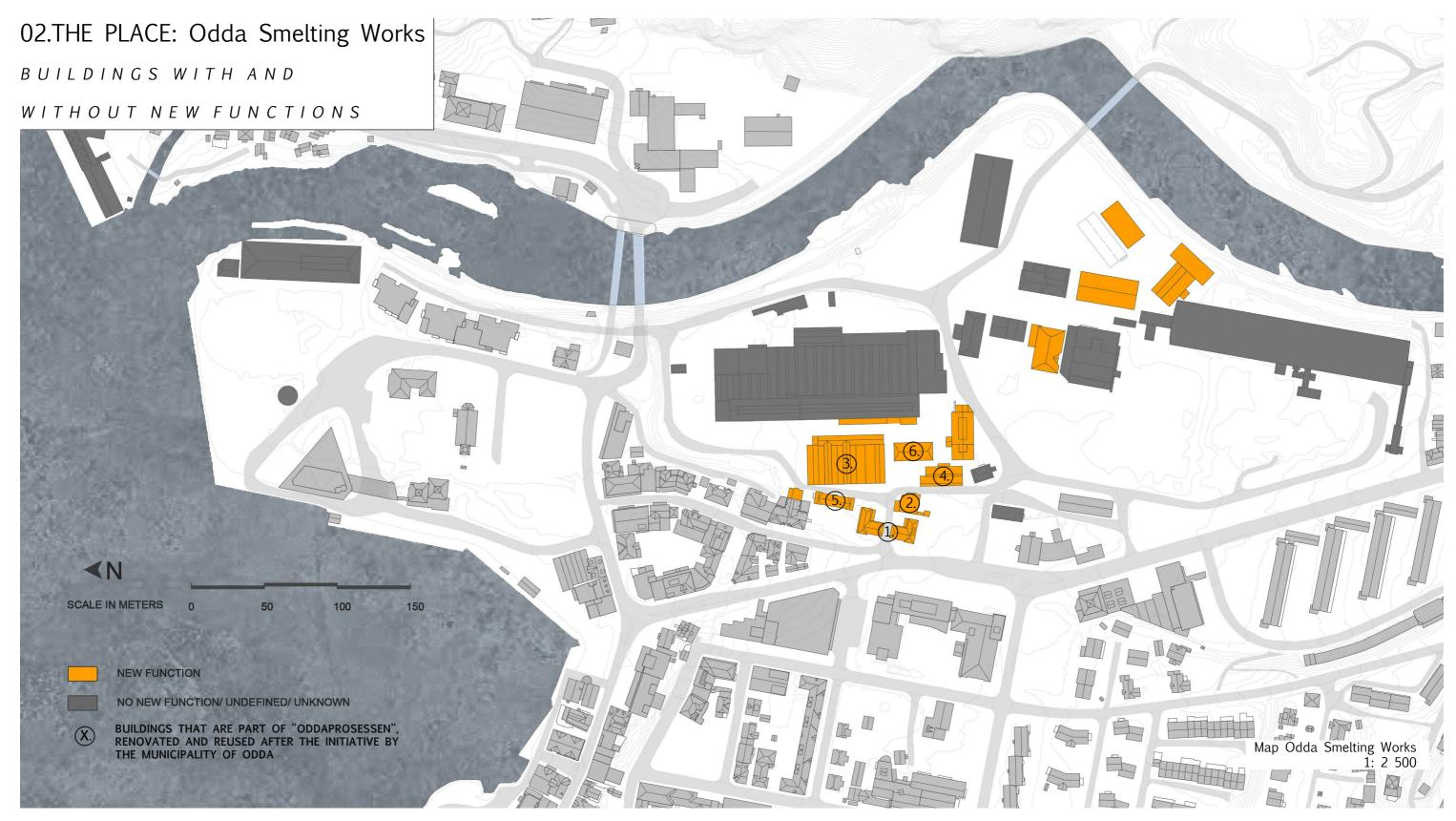
The conservation decision (Fredningsvedtaket) states that: "Protection includes main elements such as floor plans, materiality, surface treatment, permanent fixtures, permanent production equipment, as well as some temporary fixtures."



Bygn.	nr. Bygningsnavn	Bygn.	nr. Bygningsnavn	
	FELLESBYGG / ANLEGG		D (DODT	
1	Hovedkontor	4	IMPORT	
2	Portvakt og bedriftslegekontor	4	Fordelingsstasjon karbid	
3		4A	Fordelingsstasjon karbid "ny"	
7	Fagforening og hovedverneombud Velferdsbygg for pensjonister	5	Importkai, kalksteinssilo	
10	Bro over elva Opo	6	Hengebro over elva Opo	
11	Bro over gangvei	8 9	Bro over elva ved importkaien	
15	Brovekt med hus	12	Importkai Regly:ttalaashaa ayaa Dilaayi 500	
25	Hovedlager og instrumentverksted	12	Beskyttelsesbro over Riksvei 500	
25B	Oljelager	13	Taubane Reslecttelesenetten der texterne	
26 26	Smie, rør- og motorverksted	14	Beskyttelsesnett under taubane	
27	Jernlager		KALK- OG KARBIDFABRIKK	
28	Plateverksted	16	Trefaseovnshus I	
30	Lager	18	Kjølehus	
32	Industrivernkontorer	19	-	
33	Rubbhall-A, lager ildfast	21	Lager for dunk til karbidpakkeriet Dunkefabrikk	
34	Reservedelslager	22	Lager for dunk til karbidpakkeriet	
35	Rubbhall-B, ildfast / mek. lager	23	Karbidpakkeri	
36	Kontor og velferdsrom på eksportkaien	23	Containerpakkeri	
37	Dicylager på eksportkaien	29	Kompresorstasjon CO- gass	
37A	Områdeverksted eksportkai	40	Analysestasjon	
38	Nye karbidlager eksportkai	45	Velferdsbygg "kubb"	
39	Eksportkai	46	Priestovn maskinhus	
41	Sentraltoalett	47	Kontrollrom kalkovner	
43	Lager laboratorium	48	Oljetanker øst for råstofflageret	
85	Lager for spesialavfall	49	Kokstørkeanlegg	
100B	Motorlager	50	Blanderom for råmaterialer	
119	Sentralbadet med garderobe	51	Kalkovn II, kybel med tavlerom	
120	Maskin- og elektrikerverksted	52	Kalkovn I	
121	Mantel- og containerverksted	53	Trefaseovnshus II	
122	Laboratorium	54	Råstofflager kalk/koks	
124	Tekniske kontorer	55	Knusestasjon	
126	Oljetank, eksportkai	56	Omlastingstasjon	
128	Trafokiosk filterkakeanlegg	57	Døgnsilo kalkovn	
140	Driftskontor og møterom	57A	Døgnsilo priestovn	
203	Hoveddriftskontor og garderobe	58	Velferdsbygg kalk/karbid	
	Hjøllotippen	59	Hus for kjølebelte og siloer	
	Hjøllobrakkene	60	Hus for skrapjernpresse	
	Vanninntak Vasstun	70	Trefaseovnshus III	
		71	Fortykkeranlegg	
		72	Venturislamanlegg v/ kalkovn	
		79	Kontrollrom karbidpakkeri	
		00	77 1 1 1 1	

- Karbidsilobygg 80
- Dunkepakkeri og silobygg 81
- 82 Filtrering
- 83 Pallelager karbid
- Velferdsbrakke, karbidpakkeri 84A
- 84B Verkstedsbrakke, karbidpakkeri

Bygn.	nr. Bygningsnavn				
CYANAMIDE / KARBONAT					
100	Lindehus				
100A	Luftinntak Bokko				
101	Fordelingstasjon Cyan, dicy				
102	Rørbro fra kjølehus til møllehus				
103	Karbidmøllehus cyan				
104	Karbidsilohus cyan				
105	Lagerhus cyan (ovnshus I)				
106	Ovnshus II og III cyan				
107	Kjølehus cyan				
108	Papirlager cyan				
109	Cyanamidknuser				
110	Oddakalkfabrikk				
111	Lager Oddakalk / PCC testfabrikk				
113	Råcyanamidsilo				
114	Råcyanamidsilo (ikke i bruk)				
115	Lager div.				
123	Spiserom cyan				
125	Silo for filterkake				
127	127 Silo og transportanlegg filterkake				
DICY OG CY- 50 FABRIKK					
200	Dicyfabrikk				
200	Kjelehus				
204 CO2 gasskompresshus					
204					
207 Områdeverksted dicy					
215	Oljeanlegg dicy				
208 210 211 212 213 214 215	Pumpestasjon dicy Kontrollrom dicy CTP- gassrenseanlegg Dicypakkeri CY-50 fabrikk Pallelager dicypakkeri Oljeanlegg dicy				



Some of the buildings at OSW have already found new use. Odda Municipality has bought and revitalized seven buildings (Smelt1) on the site as a part of the value creation initiative called "Oddaprosessen", led by Riksantikvaren (The Norwegian Derictorate of Cultural Heritage). The seven buildings are the following:

- 1-2. Administrasjonsbygg Sør og Nord (two buildings)
- 3. Portvaktbygget (Smelt Café)

5. Containerverkstedet

6. KraftLaben (Vitensenteret- Educational Centre)

4. Lindehuset

This selection of buildings has the least industrial-specific character, which allows for easier adaptation to house new functions. Industry-specific buildings often undergo alterations to meet new requirements dictated by new program, meaning that the preservation-values such as authenticity and integrity are at risk. This might explain why larger industrial facilities on site are still unutilized, mainly because they are protected by Riksantikvaren and are deemed valuable by UNESCO. Any alteration, therefore, calls for preliminary analysis and value-assessment.

#### 7. Sentralbadet (Literature Centre)

#### 03.INDUSTRIAL HERITAGE SITES: Common Issues and Possibilities

BACKGROUND

The **balancing act** between preservation and transformation of the built heritage opens up for a plethora of interdisciplinary questions and challenges. These topics have become increasingly more relevant as the obsolete building stock in Europe has grown the past few decades. Industrial sites have started to become redundant when the original function of the buildings has disappeared with shifts in technology, societiey and economy, and the question of what to do with them has become of urgency.

In the book *Industrial Heritage Sites in Transformation: Clash of Discourses*, published by Routledge in 2015, the editors Heike Oevermann and Harald A. Mieg discuss **main lines of conflict** that emerge when dealing with industrial heritage.

Those are mainly conflicts of interests between municipal administration, stakeholders and cultural heritage protectors. Three main perspectives in discourses are defined and mentioned by researcher Oevermann and professor Mieg in the book, and usually relate to one of the following fields:

-Heritage Conservation -Urban Development -Architectural Production

Each one of these three understandings have different discourses attached to them and professionals from respective fields are usually involved. To reach a clear strategy might be difficult, as each of the fields targets different values.

**Heritage Conservation**: Values authenticity and integrity; concerned with preservation

**Urban Development**: Values vision, development, economic value and environmental value, and aims for a prosperous and livable city **Architectural Production**: concerned with aesthetics and design and strives to bring forth contemporary architecture

When different perspectives and interests clash, there is a possible solution of *bridging values*; finding common points of interest and common values, like accessibility, character or reuse.



Odda Smelting Works Physical Landscape Model 1:1000


### 03.INDUSTRIAL HERITAGE SITES: Common Issues and Possibilities

#### REFERENCE: C-MINE

Located in Genk, Belgium, the coal mine was operational between 1917 and 1980's, when the facility went bankrupt. Similarly to Odda, widespread unemployment followed and the area lost a significant part of its' identity. New industries were attracted in an attempt to transform the area. Revitalization happened in 2004-2010, during which the most significannt buildings were preserved, which are the shaft towers, the administrative building, the energy building and some stables and sheds.<sup>1</sup>

The site itself is transformed into a creative hub organized around four key aspects- education, creative economy, recreation, and artistic creation. It houses various functions such as school of art and design, a cinima, art gallery+museum, a cultural centre and a hub for young entrepreneurs. The project also houses a music room, restaurant, event hall, exhibitions spaces and tourist facilities. This gives C-mine a renewed identity and creates a point of attraction in Genk, while preserving the most prominent industrial landmarks.












# 03.INDUSTRIAL HERITAGE SITES: Common Issues and Possibilities


#### REFERENCE: ZECHE ZOLLVEREIN

Zeche Zollverein is a large former coal refinery in the city of Essen, Germany. The architects Fritz Schupp and Martin Kemmer developed Zollverein following the graphic language of the Bauhaus – combining form and function. It has also like Odda Smelting Works, been inscribed into the UNESCO list of World Heritage Sites, only 10 before Odda, in 2001. It has been fully shut down in 1988 and revitalized in 2001-2010 by OMA and is now one of the anchor points of the European Industrial Heritage.

Back in it's hayday, Zeche Zollverein was the largest coal mine in the world, with the largest coking plant in Europe. Today the historical site includes the pits, coking plants, railway lines, pit heaps, miner's housing and consumer and welfare facilities. It also houses The Red Dot Design Museum in Essen, as well as various other museums, dance grounds, music theatre and restaurants.







#### 04.INTERVENTION STRATEGY: Adaptive Reuse

THEORETICAL BACKGROUND


In search for the right intervention-approach, it has been helpful to look at how other industrial heritage sites like Zeche Zollverein and C-Mine have been dealt with. The relevant book by Bie Plevoets and Koenraad van Cleempoel titled *Adaptive Reuse of the Built Heritage* presents a rough specter of alterations that a historic building or site can be subjected to, namely, renovation, **adaptation**, alteration, and remodeling. Renovation is one of the gentlest of approaches, while remodeling is the most drastic one.


**Programmatic adaptation** can feasibly be applied in case with the shell roof, as the structure is protected against most physical intervention, but its' form is relatively open and doesn't require extensive alteration or remodeling in order to introduce new function. By being assigned new function, the building is thus **preserved through active use**.

Having said that, important factors, such as identity, context and architectural form, as well as geographic location and societal/economic demands, all play a significant role in the decision-making process. Those notions should be considered beforehand, but they fall under different value-categories.

To make sure key values of *heritage preservation* are preserved, the following documents prominent within European conservation perspective are being utilized as guidelines to define basic principles:

-The Charter of Venice (ICOMOS, 1964)-The World Heritage Convention (UNESCO 1972)-Norway: *Kulturminneloven* serves as a national guideline





# 05.THE SITE: The Shell Roof

#### THE STRUCTURE

In my transformation project, the premise-defining piece of architecture is the 160-meter-long roofstructure of reinforced concrete in the former carbide storage-area of the Smelting Works.

This roof, known as "The Shell Roof" or Skalltaket in Norwegian, has primarily served as a **storage area for raw materials**.

It was built in 1955-56 and is a prime example of Norwegian industrial architecture that utilizes raw untreated concrete and falls under the architectural style known as **brutalism**.

Historically, this structure has had more functions than just pure material storage. It has been a **combined unit** for both transport, storage and processing of lime and coke. In addition, the adjacent substructures on the west side have been housing lime kilns for carbide-production.

It has to be noted, that during the nearly 100year life span of the Odda factory, multiple technological alterations have been made due to modernization of the industrial process, and the technological equipment surrounding thee site (such as lime kilns) has once been modernized and replaced many times. These alterations and additions to the technology can indirectly be viewed as an industrial *Palimpsest*<sup>2</sup>, where old equipment has been removed, to make space for new, often incrementally.

The caribe kilns that we see casings of (left), were deemed unimportant by the Norwegian Cultural heritage authority and demolished in 2011. However, the shell roof still stands as a symbol of the activity that has been taken place on the site.

<sup>2</sup> Machado R. (1976): Architecture as Palimpsest.



# 05.THE SITE: The Shell Roof

ORIGINAL SPATIAL UTILIZATION



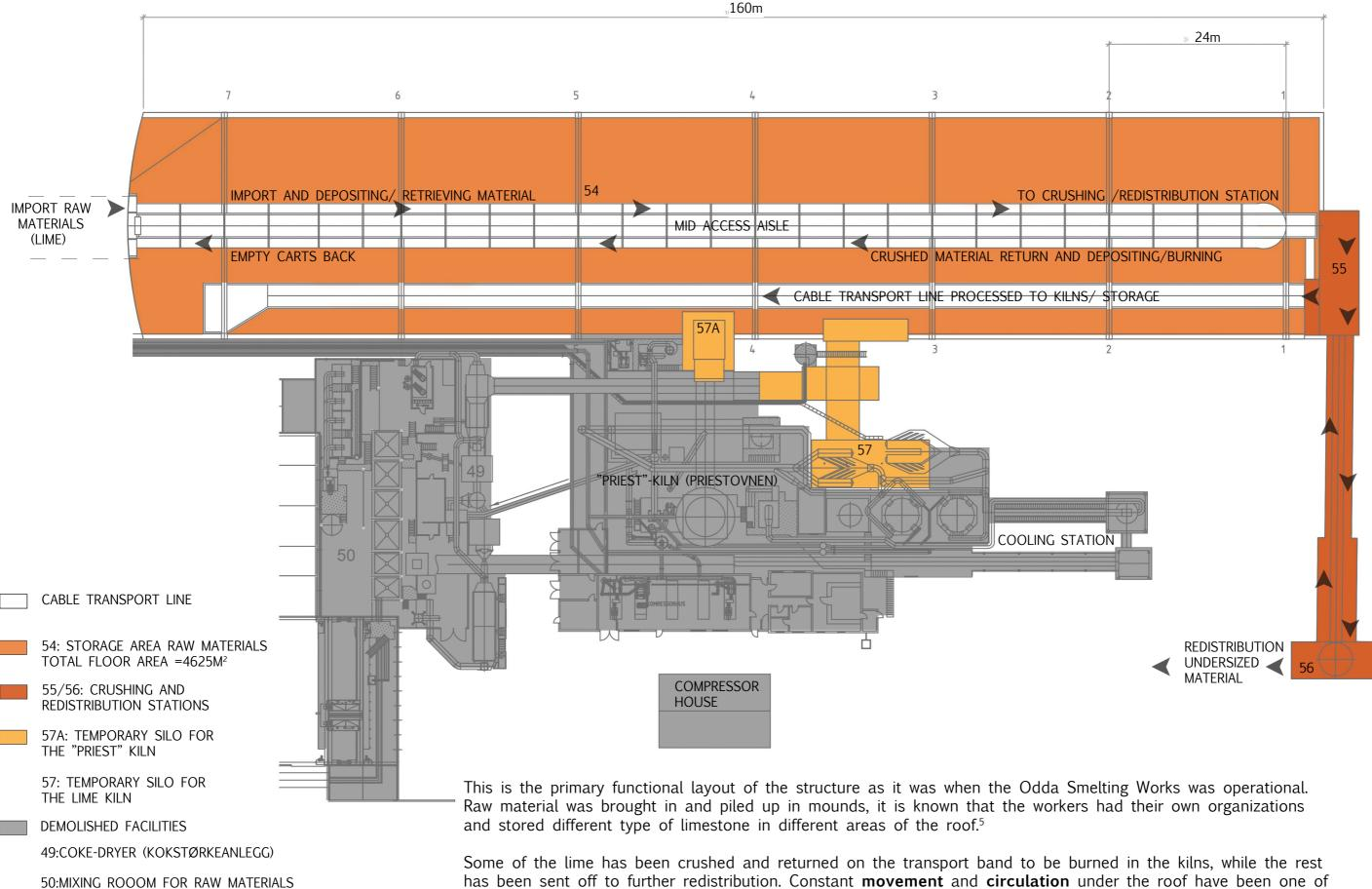
# Tightening Tower for the Cable Transport Line

Coke (fuel) Mounds

The Shell Roof as seen from Hjølotippen, 1959 Retrieved from Norsk Digitalmuseum

## 05.THE SITE: The Shell Roof

#### ORIGINAL STRUCTURE AND FUNCTION DIAGRAM



the most important gualities.

<sup>5</sup> Arkipartner AS for Riksantikvaren (2012): Documentation project "Kalkovnene ved smelteverket"



# 06.PROGRAM

ANALYSIS

In search for a new program for the shell roof, one ought to have a look at the physical site and its' former use after the closure, as well as what new functions inhabitants can benefit from as a community, with this specific part of the industrial heritage site in their collective disposition.



# 06.PROGRAM

#### EXISTING REUSE SUGGESTIONS

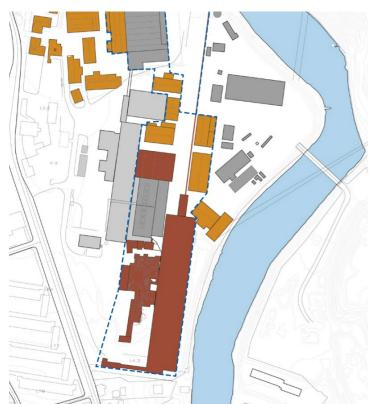
Since the Smelting Work site closure in 2003, a variety of **feasibility studies** and reports have been conducted in order to give an idea of how the smelting works site can be reused and urbanized and made inviting and accessible.

Here we have a couple of general suggestions by some of the actors of the architectural- and planning field on how to tackle the Shell Roof.

There seems to be a consensus, that there is a need for a **flexible program** that involves both a recreational area and a gathering space for the various inhabitant groups of Odda.

Either way, regardless of further intervention, the notion of flexibility and reversibility is to be closely considered.

#### 2008: STEDSANALYSE OSW BY ASPLAN VIAK



#### **Oppsummering forslag vern:**

- foreslås vernet etter kulturminneloven (Suggested protected) foreslås regulert til spesialområde bevaring §25.6 i plan- og bygningsloven foreslås ikke vernet revet pr. april 2008
- ----- tidligere interesseområde fredning

Retrieved from *Stedsanalyse Odda Smelteverk 2008* by Asplan Viak, p.48

2014: ODDA SMELTEVERK MULIGHETSSTUDIE BY GOTTLIEB PALUDAN ARCHITECTS w/ DANSK BYGNINGARV and NORCONSULT

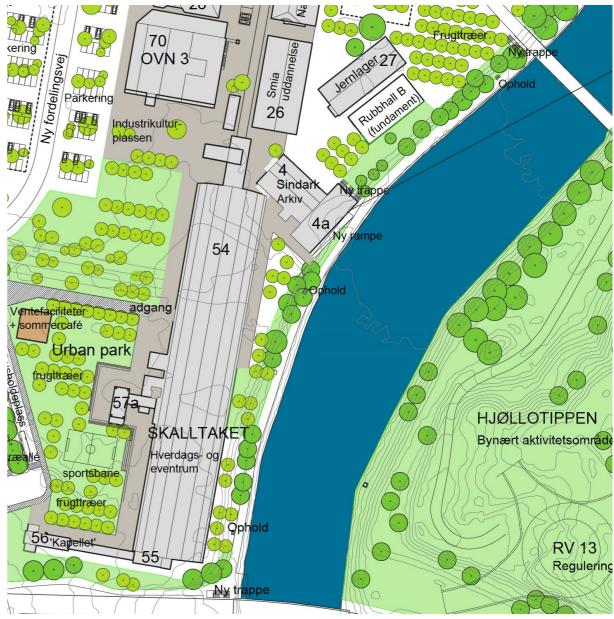
FYRTÅRN REKREATION [S] SKALLTAKET

Skalltaket - Oddas utendørs forsamlingshus

- Aktivitetsplass (rekreasjon, fritid, fysisk aktivitet et særlig fokus på unge)
- Kunstskøytebane i vinterhalvåret
- Konsertplass (lokal & regional)
- Etablere fasiliteter som toaletter, vann, teltvegger (evt. mobile)
- Gjøre hele Skalltaket tilgjengelig (rydde opp, etablere belegging etc.)
- Utvikle eventrekke / -kalender (Utvikle og skru opp for antallet av aktiviteter)
- Formidle og selge utleierammer

Retrieved from *Odda Smelteverk Mulighetsstudie Juni* 2014 by Gottlieb Paludan Architects, Dansk Bygningsarv and Norconsult , p.35, 37, 63, 126-127





# 06.PROGRAM

CURRENT USE

A GATHERING SPACE FOR DIFFERENT GROUPS AND PURPOSES



From various sources, both local media and reports, it is known that the shell roof is an informal gathering space for different arrangements. Both animal exhibition fairs, various concerts and "hang out"-grounds for Odda's youth are some of the activities that have been known to take place under the roof since 2003.

In my proposal I want to balance and combine the flexibility that the shell roof yields with a more defined programmatic and structural organization, thus also providing sheltered spaces for various uses and activities.

# 06.PROGRAM: Building vs. Structure

#### DEFINITIONS

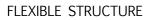
As previously mentioned, the municipality of Odda has already adapted a few of the buildings for reuse. As formerly mentioned, the so called Odda Process ("Oddaprosessen") was an incentive between several actors to restore and reuse seven smaller buildings in the entrance area of the Smelting Works.<sup>6</sup> Thus, functions like a literature house, a youth science centre, a café and a few other service providers and retailers have moved in.

Those are specific programs and require for a defined function within a fixed building. Most buildings and structuress on the site of Smelting Works had a highly specialized function, as it tends to be on an industrial site. Yet, the buildings reuesd in *Oddaprosessen* are still of a more tangible size. The shell roof, however, is different in character. It can be seen as a large space under a structure that isn't a *building*, in a traditional sense.<sup>7</sup> The structure has a roof but lacks the walls. This structure doesn't impose the same constraints as a building does and provides an inherent flexibility from the ground floor all the way up to the roof, but is also harder to define.

The architectural expression can be deemed to be utilitarian and values practicality over aesthetics. The form manifests itself in a simple, yet bold, brutalist style. Those qualities are unique and should be preserved and accented in order to keep the *identity* of the structure.

#### BUIDLINGS (RENOVATED+REUSED UNDER ODDAPROSESSEN)










VS



<sup>6</sup> Rikasantikvaren (2011): *Rapport Oddaprosessen- Verdiskapningsprogrammet på kulturminneområdet* <sup>7</sup> The definition of a building by the Cambridge Dictionary: "building (noun)- a structure with walls and a roof, such as a house or factory"

# 07.ARCHITECTURAL CONCEPT: Values

My aim in this project has been to bridge different values through the reuse proposal. Responding to three different fields and their demands, uniting them under one roof.

#### 1. Heritage conservation

**Authenticity**: referencing former function, no surface treatment or unnecessary restoration of the Shell Roof or the adjacent elements.

**Integrity**: minimal demolition of existing elements, trying to create a sense of coherency throughout the project with the added intervention. Helps protect shell roofs' identity by referencing its former dynamic use, the new program is related to the original function.

**Reversibility**: due to projects' construction principle, the added alterations are fully reversible and can be removed without damaging or harming the existing structure.

#### 2. Architectural production

Aesthetics: Introducing new structure with material and formal ambition to supplement the surroundings, communicating within the same industrial language. Image: Enhancing/ taking into consideration the existing structural logic and patterns of the shell roof, respecting its' given possibilities and limitations, creating a new symbiosis.

#### 3. Urban development

**Development**: introducing modular base structure with three levels of permanence, allowing people to decide the contents within a set framework.

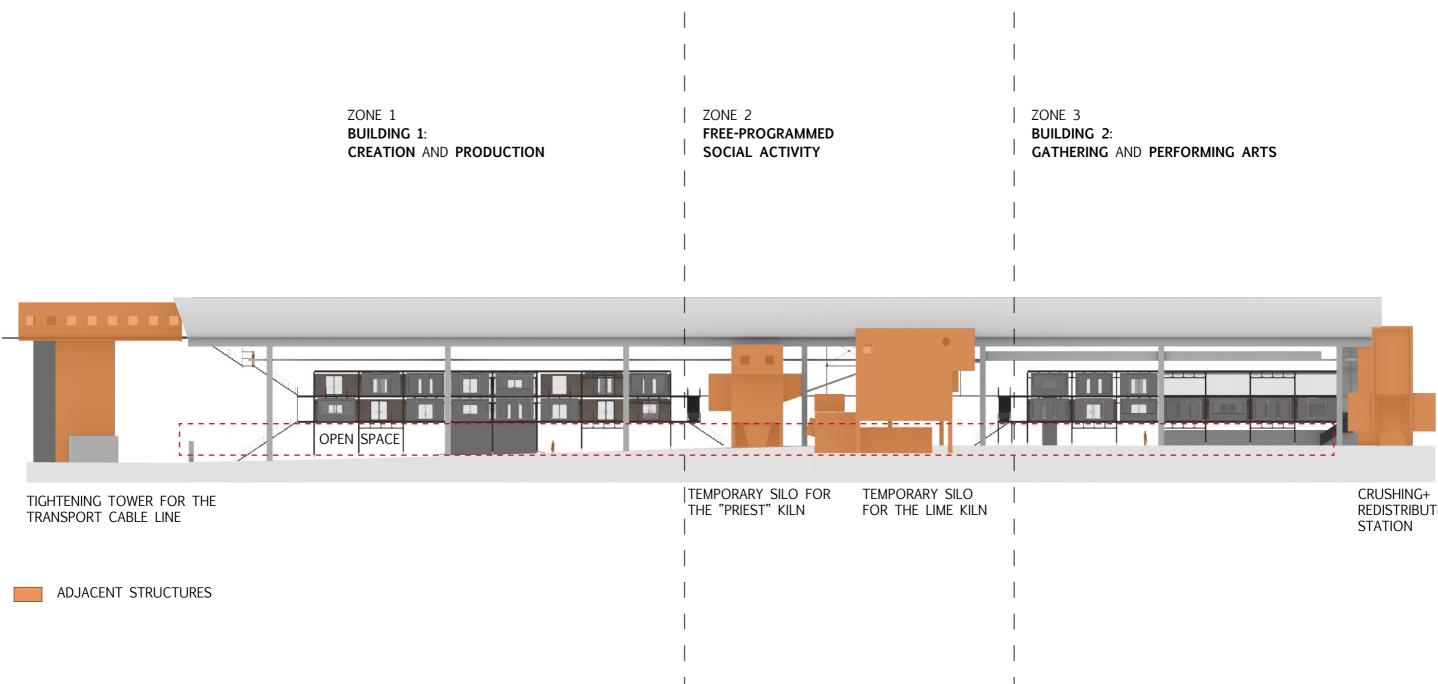
**Economic viability**: flexible construction, can be removed or added after demand, rentable spaces generate income for the owner (Smelteverk Nærings Utvikling). Transforming parts of the roof into a potential tourist landmark (The Tightening Tower).

**Bottom-up approach**: allowing Odda to take ownership of the place module by module, inviting inhabitants to incrementally occupy its' multiple functions that are provided by structural flexibility, thus making parts of the structure more accessible.



# 07.ARCHITECTURAL CONCEPT: Fixed Flexibility

#### ZONE DIAGRAM



THE SPACE UNDER THE ROOF IS DIVIDED IN THREE DEFINED PROGRAMMATIC ZONES WHICH ARE STILL FLEXIBLE IN NATURE BECAUSE OF THE MODULAR STRUCTURE

THE ZONES ARE UNITED BY A SUSPENDED CIRCULATION RAMP THAT RUNS FROM THE TIGHTENING TOWER TO BUILDING 2. THE PROJECT IS ELEVATED FROM THE GROUND TO KEEP THE FLOOR AREA OPEN AS MUCH AS POSSIBLE.

REDISTRIBUTION

# 07.ARCHITECTURAL CONCEPT: Fixed Flexibility

#### PROGRAM DIAGRAM

PROGRAM: -DIFFERENT SIZE MODULES FOR RENT -OPEN GROUNDFLOOR, TEMPORARY WORKSHOP PATCHES FOR RENT -DIRECT CONNECTION TO LOOKOUT TOWER (REUSE OF EXISTING STRUCTURE)	PROGRAM: -AN OPEN PATCH, A   RECREATION ZONE BY THE OLD SILO-STRUCTURES	PROGRAM: -CONCERT VEN   AND RENTABLE   -OPEN GROUN   
Existing ramp 1 (above) Existing ramp 2 (above)		

#### VENUE BLE HEREARSAL ROOMS

UNDFLOOR



# 07.ARCHITECTURAL CONCEPT: Fixed Flexibility

TEMPORARY

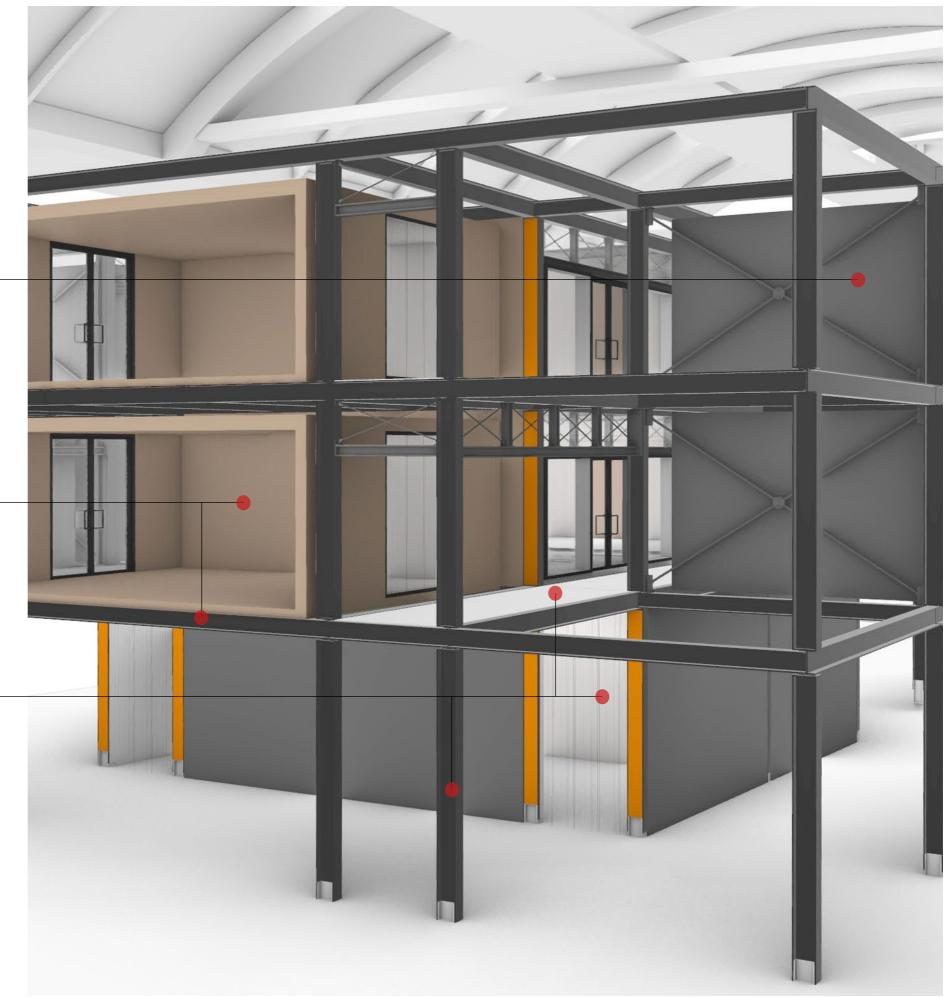
CLADDED CLT-MODULES IN 3 DIFFERENT SIZES

SEMI-PERMANENT

EXPANDABLE BOLTED STEEL FRAMEWORK ALOWING FOR MODULE ADDITION AND INSERTED MIDSECTION MODULES

PERMANENT

-FOUNDATION CIRCULATION AILES +STRUCTURAL CORE



3 LEVELS OF PERMANENCE

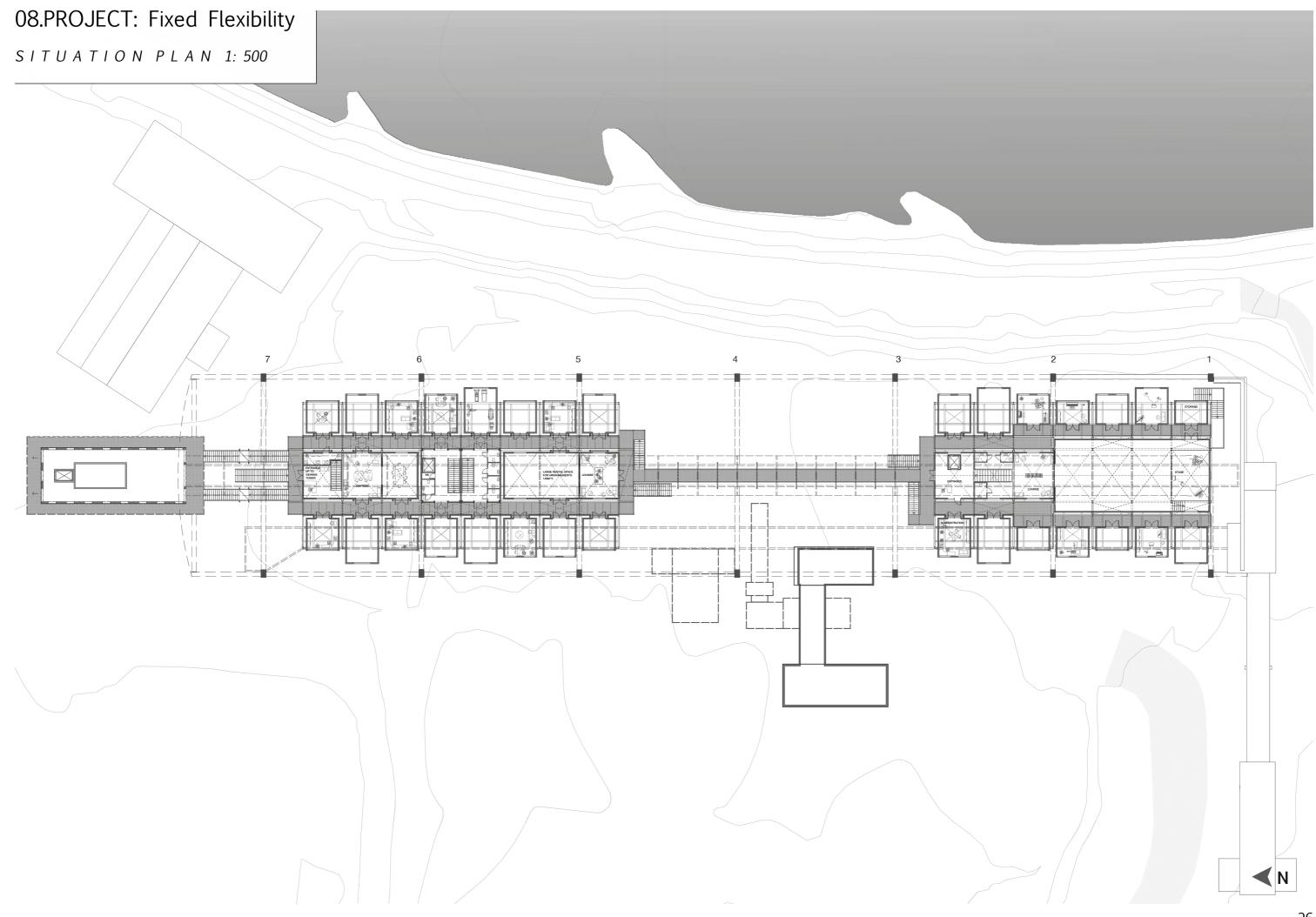
THE PREMISE FOR PROJECTS' FLEXIBILITY LIES IN THE CONSTRUCTION. THERE ARE THREE LEVELS OF PERMANENCE IN THE STRUCTURE: PERMANENT, SEMI-PERMANENT AND TEMPORARY

DESPITE THE VARIOUS GRADES OF PERMANENCE, THE STRUCTURE IS COMPLETELY DISMANTABLE, MAKING THE PROJECT **REVERSIBLE** 

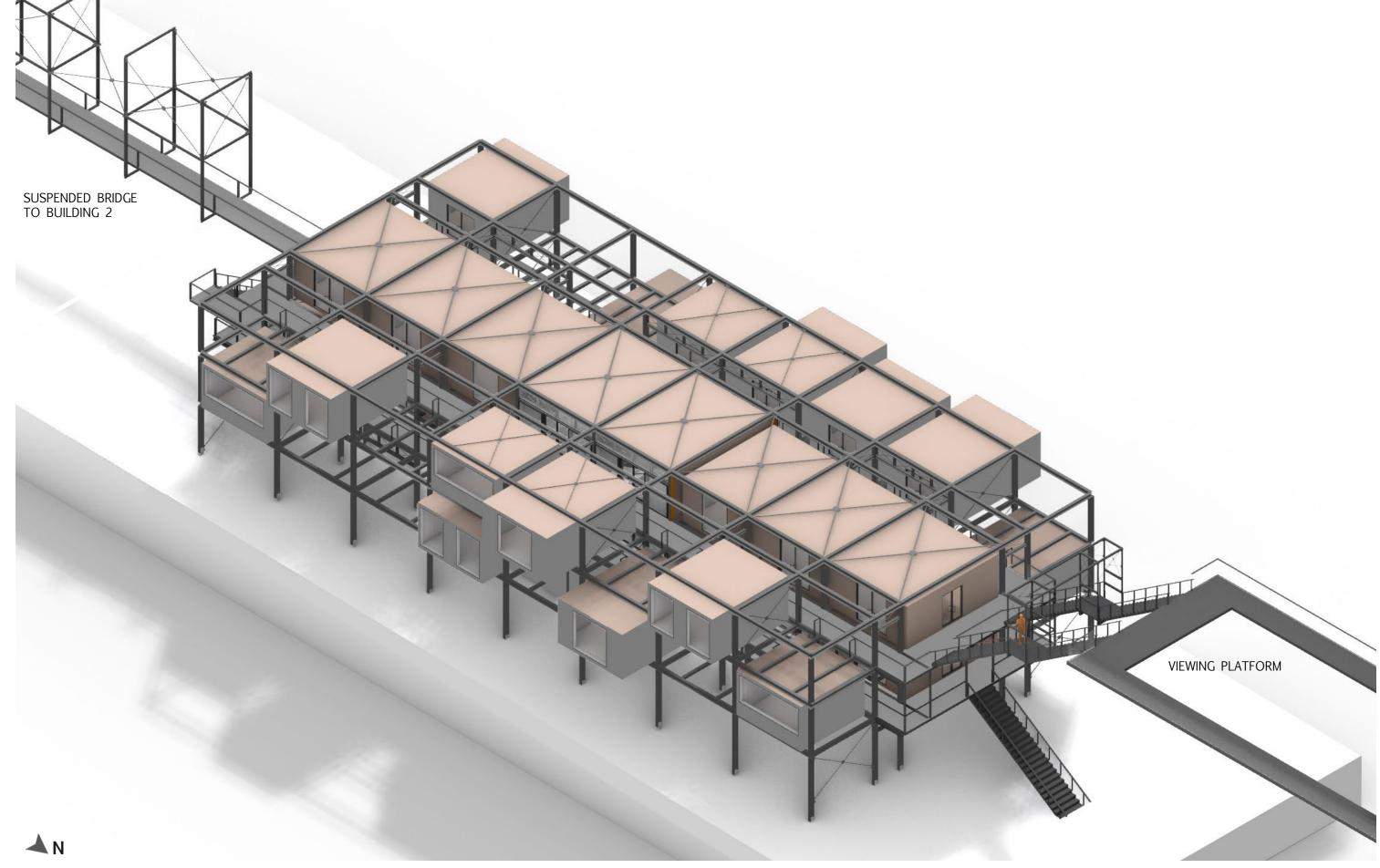
ADDRESSED VALUES

HERITAGE CONSERVATION
ARCHITECTURAL PRODUCTION
URBAN DEVELOPMENT

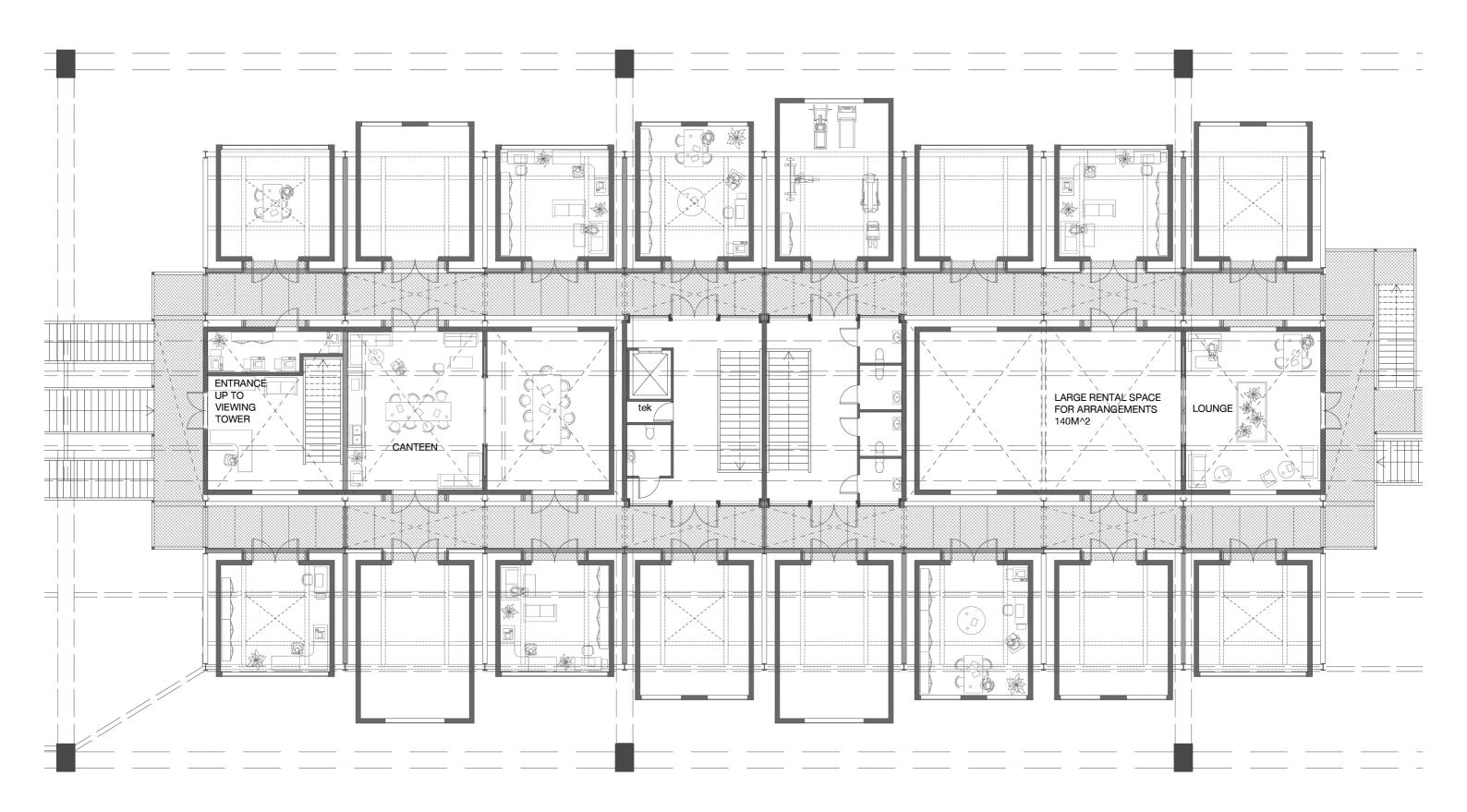




#### BUILDING 1 FUNCTION ISOMETRY

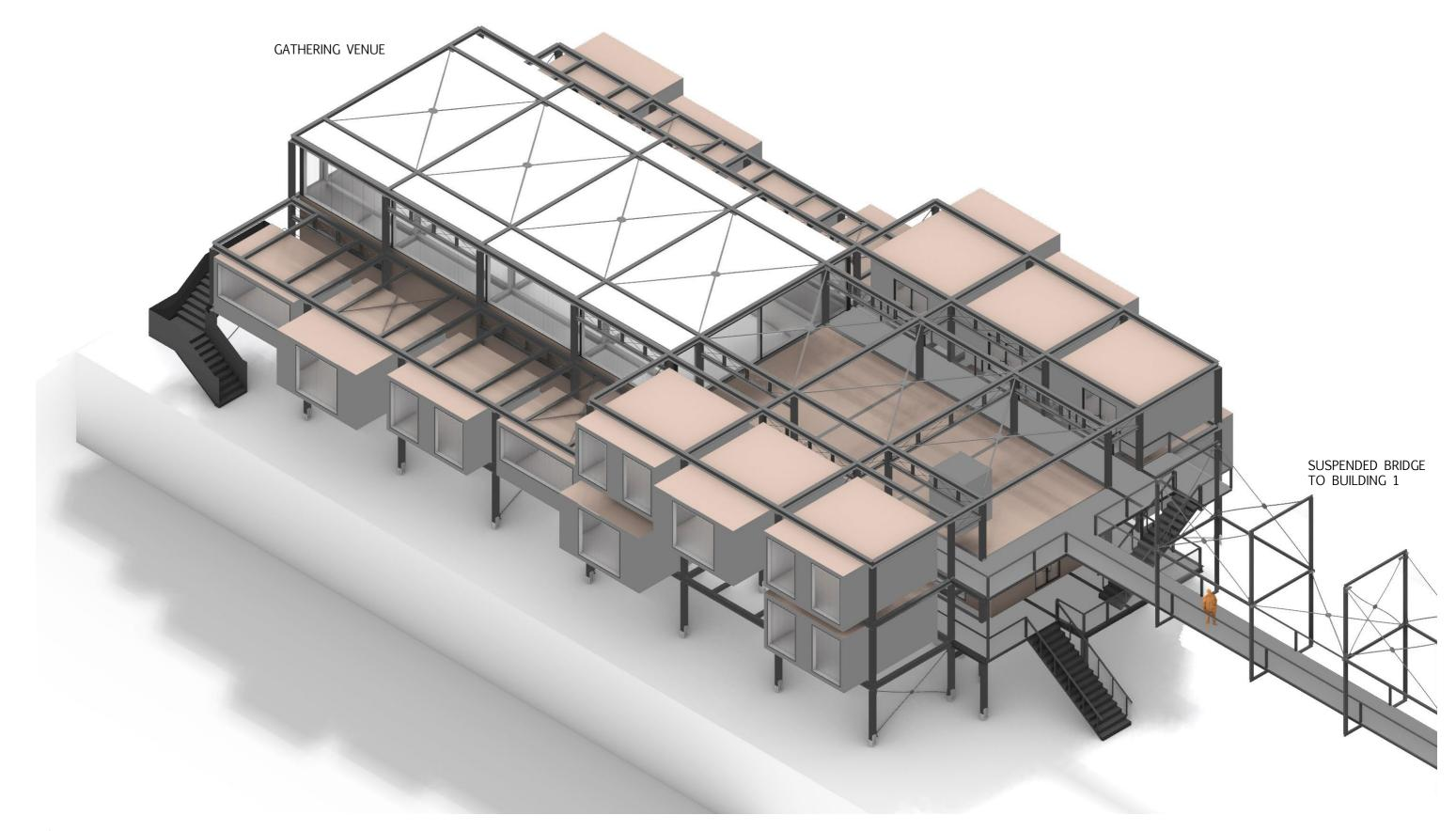


BUILDING 1 PLAN 1:150



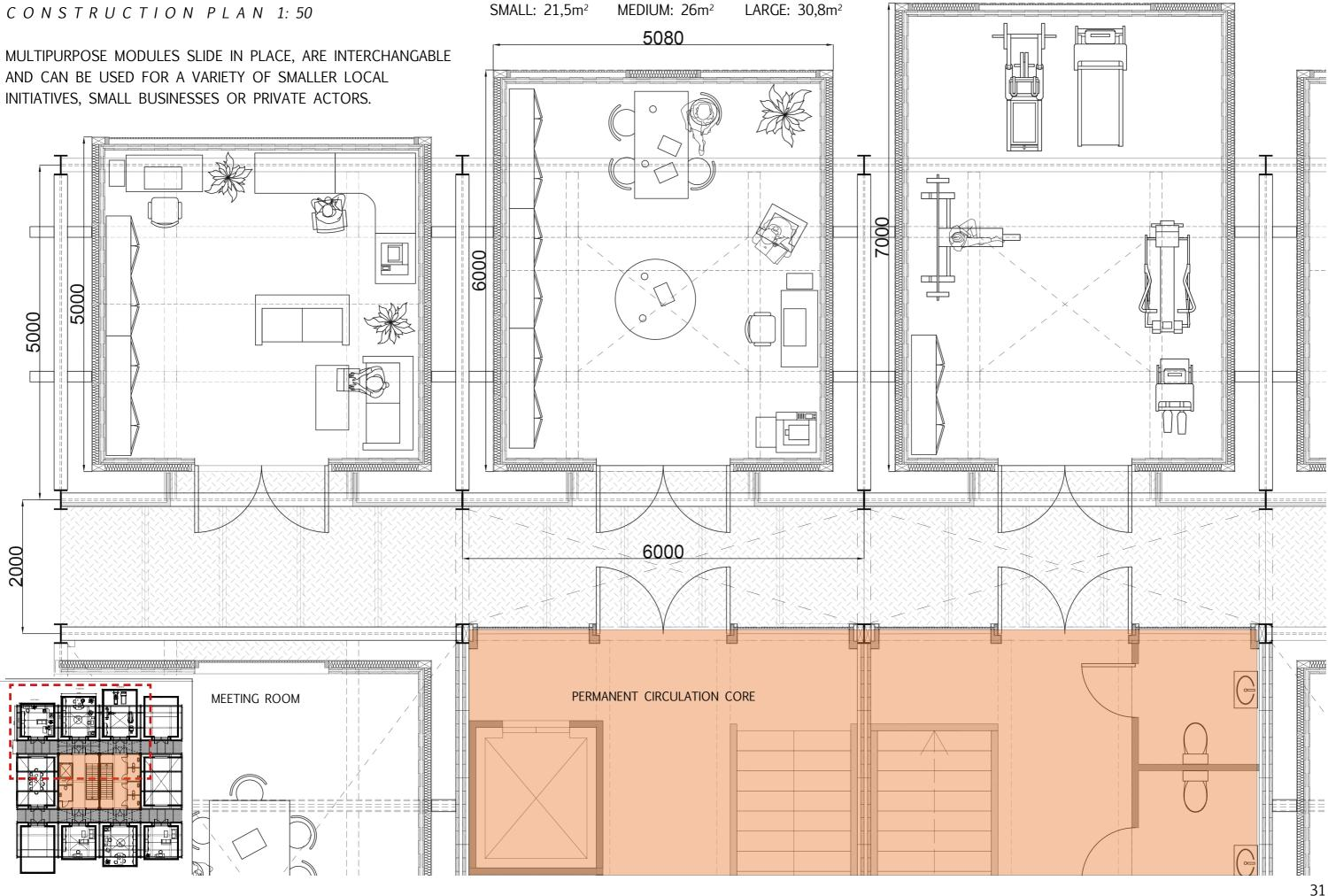
**<** N

BUILDING 2 FUNCTION BRIEF



BUILDING 2 PLAN 1: 150





MODULES COME IN THREE SIZES:

#### STEEL MODULE SYSTEM CONSTRUCTION

#### CONSTRUCTION DESCRIPTION

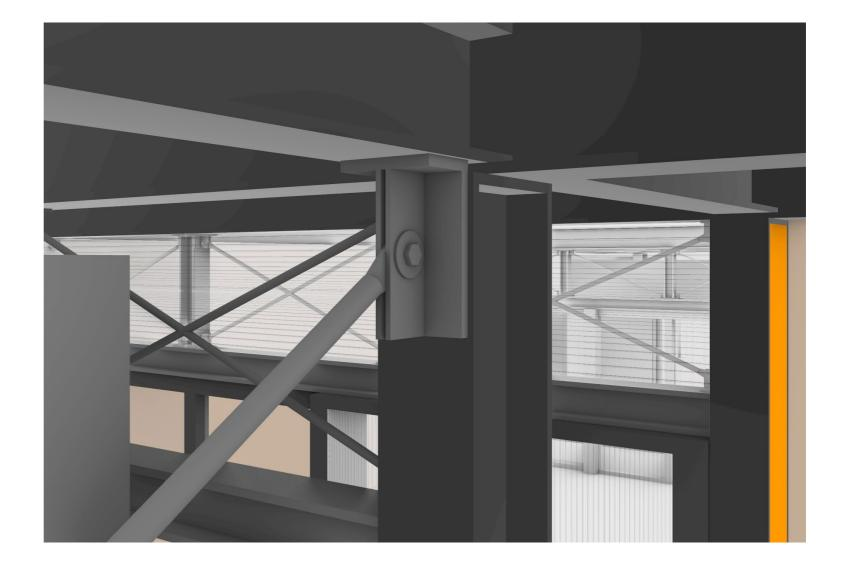
STEEL BEAMS AND COLUMNS 200X300MM SERVE AS THE FRAMEWORK FOR THE INSERTIBLE CLT-MODULES CLAD WITH STEEL.

THE BEAMS ARE BOLTED TOGETHER AND CAN EASILY BE DISASSEMBLED. THE BEAMS CREATE MODULAR UNITS THAT ATTACH TO MAIN CIRCULATION RAMPS.

THE CONSTRUCTION IS BRACED BY CROSSBRACING SYSTEM IN THREE DIRECTIONS.

THE FLOORING IN THE CORE PREDOMINANTLY CONSISTS OF SUSPENDED WOOD PLANKS, XPS-INSULATION AND PLYWOOD. THE MODULES ARE INSULATED, THE CORRIDORS ARE NOT INSULATED.

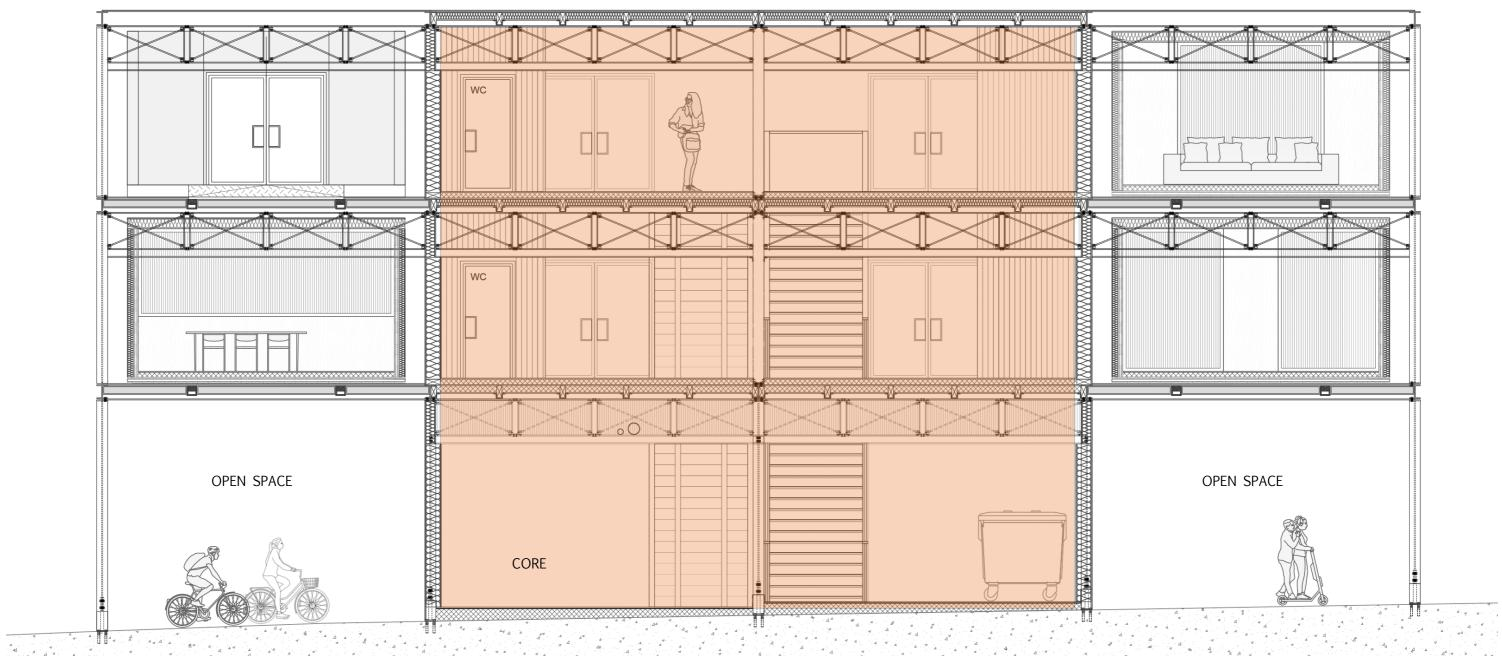
THE OUTER WALLS CONSIST OF POLYCARBONATE AND INSULATED CLT.

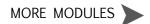


CONSTRUCTION PRINCIPLE-LONGSECTION

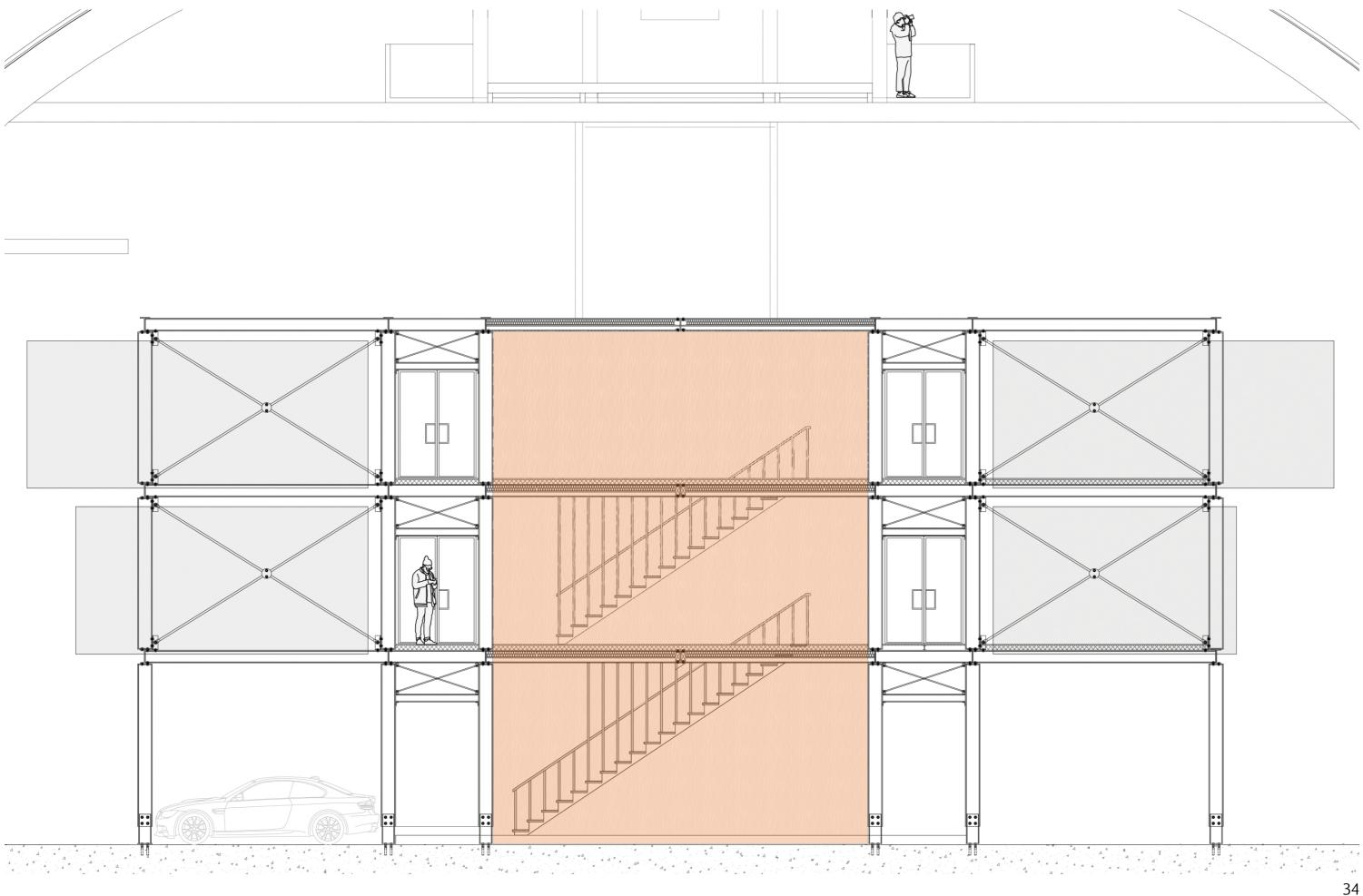
MIDDLE CIRCULATION CORE WORKS AS BRACING FOR THE ADJACENT MODULE CHAIN.

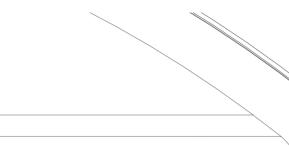
MORE MODULES





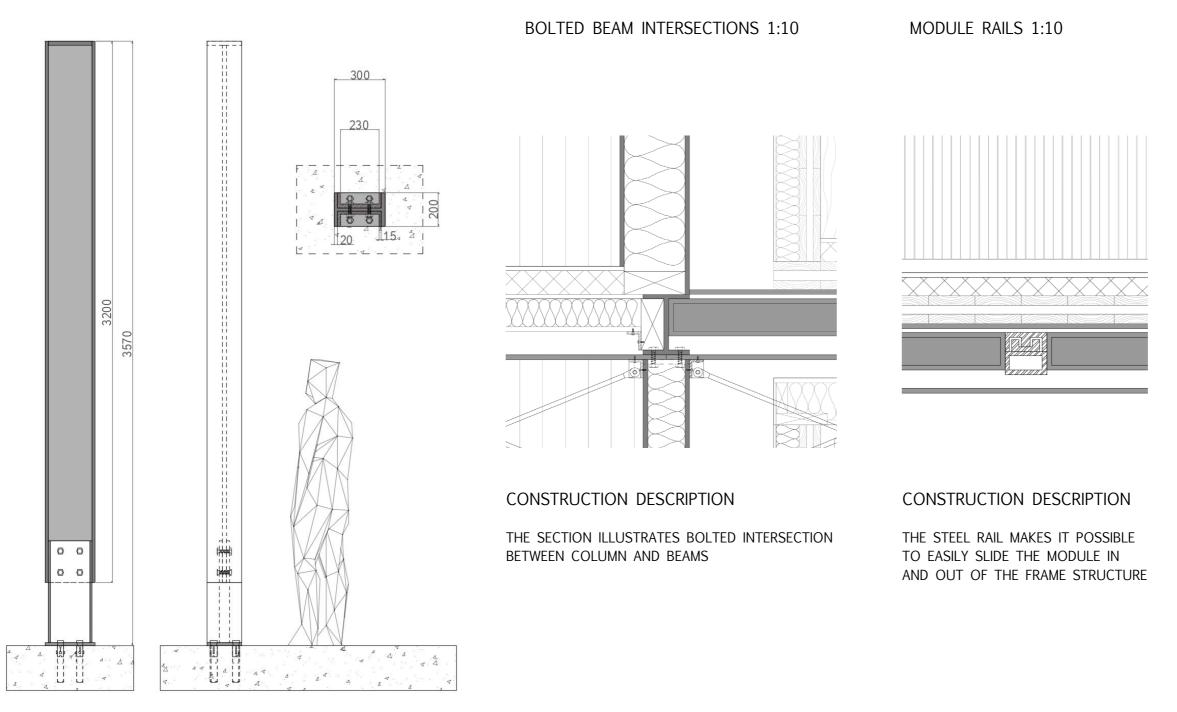
CONSTRUCTION PRINCIPLE - SHORTSECTION





CONSTRUCTION DETAILS

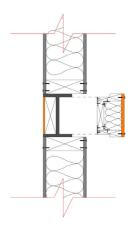
#### FOUNDATION 1:10



#### CONSTRUCTION DESCRIPTION

FOUNDATION COLUMNS ARE BOLTED IN THE CONCRETE FLOORING OF THE SHELL ROOF

#### COLUMN INSULATION VENEERS 1:10





#### CONSTRUCTION DESCRIPTION

THE VENEER MASKS AND INSULATES THE STEEL COLUMN IN PLACES WHERE IT'S EXPOSED INTO THE BUILDING ENVELOPE


ILLUSTRATIONS



Open Recreation Zone September at 3PM

ILLUSTRATIONS






Building 1 Isle

ILLUSTRATIONS



Building 1 and The Viewing Tower

ILLUSTRATIONS



#### Building 2, September at 3PM

### 08. REFERENCES

o Arkipartner AS for Riksantikvaren (2012): *Documentation project "Kalkovnene ved smelteverket"*. [retrieved from https://issuu.com/vasskraftmuseet/docs/131113\_doku-kalkovnane\_minstefil]

o Asplan Viak (2008). *Stedsanalyse Odda Smelteverk*. [retrieved from https://www.riksantikvaren.no/wp-content/uploads/2019/10/oddakommune\_oddasmelteverk2008\_asplanviakas.pdf]

o Gottlieb Paludan Architects, Dansk Bygningsarv, Norconsult (2014). *Odda Smelteverk Mulighetsstudie*. [retrieved from https://ra.brage.unit.no/ra-xmlui/handle/11250/220670]

o Helge Schjelderup Sivilarkitekter MNAL AS (2006). *Odda Smelteverk: Vurdering av Verneverdier* [retrieved from http://www.nvim.no/odda-si-industrihistorie/odda-smelteverk-vurdering-av-verneverdier-article630-437.html]

o Oevermann, H. & Mieg, H. A. (2015). *Industrial Heritage Sites in Transformation: Clash of Discourses*. New York: Routledge.

o Plevoets, B. & Van Cleempoel K. (2019). *Adaptive Reuse of the Built Heritage: Concepts and Cases of an Emerging Discipline*. New York: Routledge.

o Taugbøl, T. (2009). *Tentative List Submission Format.* [retrieved from https://ra.brage.unit. no/ra-xmlui/handle/11250/220670]

o C-Mine https://crit.cc/?work=c-mine-2 https://www.dezeen.com/2011/04/11/c-mine-by-51n4e/

#### o Zollverein

https://www.zollverein.de/zollverein-unesco-world-heritage-site/ https://oma.eu/projects/zollverein-masterplan https://www.luxurylifestylemag.co.uk/travel/showcasing-industrial-culture-the-zollverein-coal-mineessen-in-germany/